

# ► ARTITEQ FOR SCHOOLS

Picture your school building, with children working away in the classrooms or running around and having fun at break times. Now imagine what the building would look like if all the walls were brightly decorated. We feel this is what every school should look like, with Artiteq wall decorations used as an alternative to unsightly scotch tape or impractical thumbtacks.

We specialise in the type of practical and attractive solutions that are an asset to any school. We have been manufacturing and marketing picture hanging systems, presentation tools and a variety of other solutions since 1995.

Just imagine what your school could look like with the Artiteq Info Rail, a suspension system designed to display pupils' drawings, a well as documents and announcements in a functional and time-saving way. As well as enhancing the look of any schoo the system also protects the walls of your school building.

Just think of all the items people tend to hang on your building's walls: everything ranging from wall decorations to bulletin boards to whiteboards. The Artiteq hanging system can accommodate it all! As a specialist in hanging systems, Artiteq will help you select the wall systems that suit the needs and requirements of your school or other institution. This brochure provides a detailed look at all the options available. We know your school is unique, and we have the best products for you to celebrate your school's unique style... with extras!

FLEXIBILITY
USER-FRIENDLY
MULTIFUNCTIONAL



# ► ARTITEQ FOR YOUR SECURITY

The walls of your school have a different effect in every room: they make children feel safe in the classroom, add to the grand look of the auditorium, give the cafeteria a warm and welcoming feel, and lend the teachers' room the more businesslike look and the halls and entrances a more open feel. Wall decorations give any room the character and functionality they need.

Paintings, children's drawings, presentations and posters all add to the look and feel of your school building, and Artiteq specialises in hanging solutions perfectly suited to each of these purposes. Our flexible hanging systems provide the security that everything is attached to the walls in a way that suits the style of your school and building.

This solution should be attractive, flexible, safe and secure, meeting the needs of today's schools. Artiteg's hanging


the ceiling or wall, and our attractive presentation systems for schools can be used to conveniently display posters, pictures and drawings - temporary, permanently or semi-permanently.

- ✓ DESIGNED FOR SUSTAINABLE BUILDING MANAGEMENT
- ✓ FLEXIBLE AND USER-FRIENDLY
- ✓ MULTIFUNCTIONAL AND SAFE






### ► INFO RAIL INDISPENSIBLE HANGING SYSTEMS FOR CLASSROOMS











### ► INFO RAIL me - CLIP CONVENIENT, ATTRACTIVE AND PERSONAL

There's nothing more festive or personal than seeing children's work hanging on the walls of the classroom or in the hallways. A child walks around proudly, pointing, and without hesitation identifies his or her own work. It's now even more recognisable with Info Rail me, the Info Rail with special name clip.

With the me-Clip, you can add an extra personal and beautifully designed element to the Info Rail system. Each child has a clip and can put their own name on it. Available in any shape you desire! It's an extraordinary solution for the perfect presentation. Always adaptable and always keeps its 100% quality appearance, no matter how often the clip is used.


As well as being a nice way for children to present their work, the me -Clip can be used by teachers and management as a personal communication tool. It's handy, and directly and rapidly adaptable thanks to Info Rail's smart, flexible properties.











We hung the info rail both inside and outside the classroom.

Inside, we hung them at child height. The system is so userfriendly that pupils can hang up and display their own artwork easily and in a neat and wellorganised way. It's a highly active system and everything just looks so neat and colourful.

Teacher at Cor Emousschool
The Hague, the Netherland





### ► INFO RAIL CLIP HANGER A USEFUL HOOK

Lots of drawing and craft activities take place in schools. A handmade spider or a colourful poat made from an old toilet roll and lolly sticks, all centring around a certain season or theme at school. Craft projects that don't come into their own until they are hung from strings. The children want to proudly display these beautiful handmade items to everyone. But what do you hang them on?

Ine Clip Hanger is a small nook which can easily be attached to the Info Rail. With a simple click, the Clip Hanger is attached to the Info Rail, allowing the craft project to be hung up In combination with the me-clip, the children's creations can be presented in a fun and personal manner, resulting in proud children!

### ► INFO RAIL SUPPORT CLIP THE PERFECT PRESENTATION





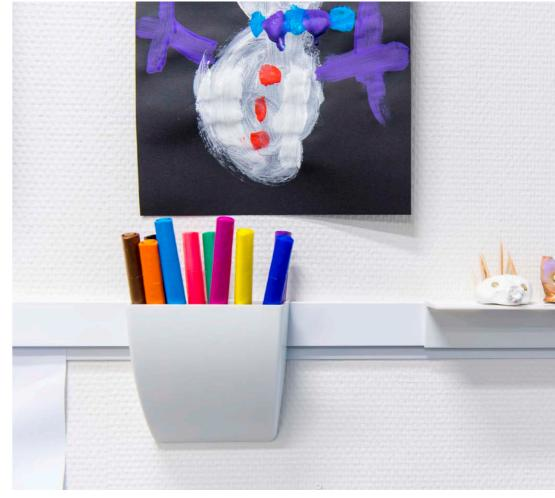


### For the self-made works of art

Self-made works of art and small sculptures made of clay or styrofoam may also be presented in the classroom. Now they can be easily attached to the Info Rail with the special Support Clip.

The Support Clip adds an extra dimension to Info Rail. Each child can have its own Support Clip, with the possibility of presenting and displaying its 3D work. A simple and special solution for the perfect presentation. The Support Clip is simply attached to the Info Rail at any desired location. The surface is 6 cm wide and 25 cm long, ideal for presenting the artwork.





## ► INFO RAIL STORAGE CLIP A HANDY EXTRA STORAGE COMPARTMENT

At school there is a lot of tinkering, drawing and learning. How nice when the pens, scissors, markers and pencils ar in a clear place and easy to store. With the Storage Clip, this becomes a party. This handy tray can be clicked with on hand on the Info Rail at the desired location. The markers, pencils or scissors can be placed inside, and the childre can easily take some out.





### ► INFO RAIL MAGNETIC

The Info Rail Magnetic has, in addition to the already known features of the Info Rail, a magnetic strip processed on the front. This makes it an ideal, user-friendly as well as versatile presentation system for drawings, crafts, maps and teaching materials on the wall. The Info Rail Magnetic is designed for hanging documents by means of a double rubber clamping in the rail. Also, the front of the rail is equipped with a magnetic strip. Drawings and teaching materials can be easily and attractively displayed on the front of the rail with the four included mouse-shaped magnets.



### ► CARD RAIL VERTICAL PRESENTATION

Within the school building, in the classrooms or in the teachers' room, certain walls may be just too narrow to accommodate the Info Rail. But there is a place where something beautiful can be presented. The Card Rail is a vertical version of the Info Rail and takes up little space. On either side of the rail, drawings, photos or other cards can be hung. The front of the rail is equipped with a magnetic strip. The result is a playful way to hang up your drawings.



Maandag
B dinsdag


woensdag

taal


### ► INFO RAIL + VERSATILE PRESENTATION SYSTEM








### ► PICTURE HANGING SYSTEMS






### ► TWISTER HOOK FOR READING CARDS

Twister Hooks, designed by Artiteq, combined with one of the Artiteq hanging rails provide a perfect way of working flexibly with the cards used by schools to learn how to read.

In classrooms with suspended ceilings, a Top Rail can be attached next to the ceiling. Another option is the Click Rail: a rail that is attached to the wall. The Twister Hook can easily be clicked anywhere on the rail and is simple to move around. The cards will be hanging in a jiffy. Now it's just down to the children to learn how to read!










Walls are used for more purposes at schools than in any other type of building, and presentations are routinely used as learning tools. Flexible hanging systems are perfect for any classroom and can be used not just for paintings, but also for bulletin boards, whiteboards, maps and projection screens.

Artiteq's picture hanging systems consist of a hanging rail containing hanging wires and hooks. The great advantage of this system, now and in the future, is that you only need to mount it once: on the wall near the ceiling or on the ceiling itself (near the suspended ceiling). Using the picture hanging system at your school makes decorating your walls easy and gives you great flexibility.

If you have recently moved into a new building or have just completed a renovation, you'll want to keep the sleek and beautifully finished walls in the halls and classrooms as pristine as they are now. You will find that the Click Rail and Top Rail picture hanging systems are long-term investments for your school.





### ► INFO RAIL



### ► INFO RAIL me-CLIP / CLIP HANGER



### ► INFO RAIL SUPPORT CLIP / STORAGE CLIP



### ► INFO RAIL MAGNETIC



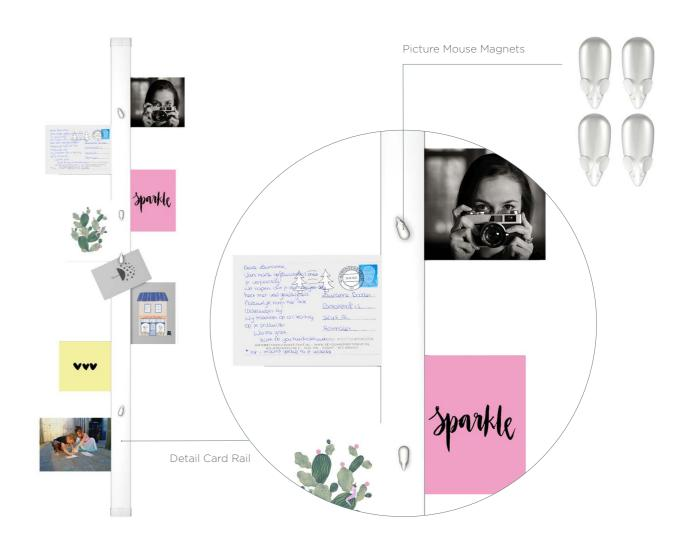
### ► INFO RAIL +



### ► TWISTER HOOK ICW TOP RAIL FOR RECESSED CEILINGS



### ► CARD RAIL



### ► TWISTER HOOK ICW CLICK RAIL FOR WALL MOUNTING

Click Rail



### ► CLICK RAIL PICTURE HANGING SYSTEM WALL MOUNTING



### ► TOP RAIL ICW RECESSED CEILINGS

WHITE RAL9003

ALU ANODISED

BLACK ANODISED



# ► NOTES



ARTITEQ
HERASTRAAT 39
5047 TX TILBURG
THE NETHERLANDS
T +31 (0)13 572 90 70
F +31 (0)13 572 90 75
INFO@ARTITEQ.COM